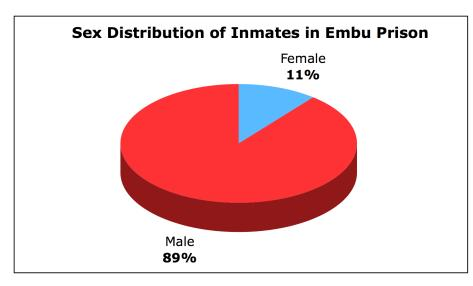
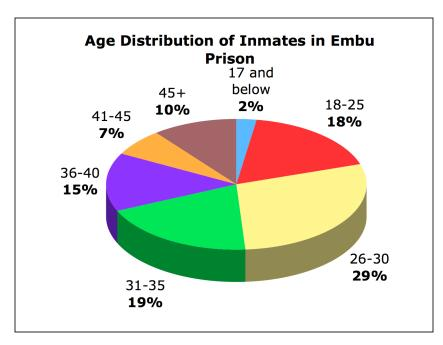
# SUMMARY OF INMATE MEDICAL REPORTS EMBU PRISON



70 staff and 317 inmates were examined in Embu Prison. Of the 70 staff members, 25 were female (41% of staff) and 36 were male (59% of staff). Among the inmates examined, 34 were (11% female. examined inmates) and 278 were male (89% of examined inmates) (See

Appendix A).



The largest age bracket is comprised of inmates aged 26-30 years old, while the smallest age bracket is comprised of inmates aged 17 years old and below. The average age of the inmates is 32.8, while the median age is 31. The youngest reported age is 9 months old, while the oldest reported age is 70. (See Appendix B).

According to prisoners, more cells are in terrible condition than good,

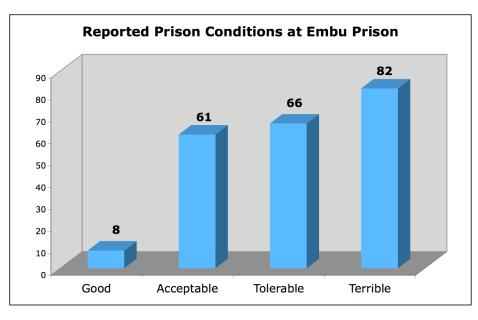
acceptable, or tolerable. 38% of those prisoners who responded answered that their cell conditions are terrible; 30% responded tolerable conditions; 28% answered acceptable; and only 4% responded good (See Appendix C).

The largest inmate/cell brackets 126-150 inmates/cell, while the smallest inmate/cell bracket is 51-75 inmates/cell. There is an average of 37 female inmates/cell, and an average of 134 male inmates/cell. There is an overall average of 118 inmates/cell, with

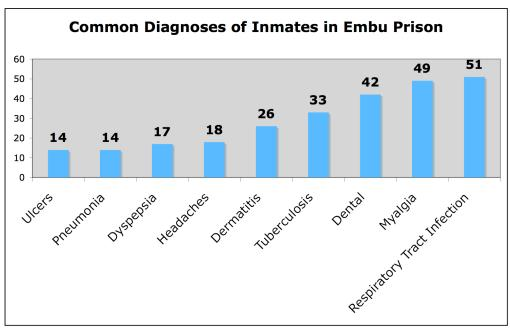
the median at 130 inmates/cell. The maximum amount of inmates/cell is 240, while the minimum amount of inmates/cell is 3. (See Appendix D).

The five diagnoses with the highest prevalence are respiratory tract infection (RTI), myalgia, dental. tuberculosis, and dermatitis. (See Appendix E).

By far the most highly affected body system is the respiratory system with 117 prisoners

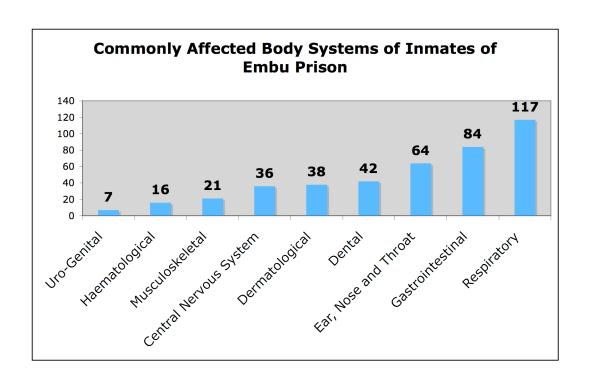


having a respiratory diagnosis. 84 prisoners received diagnoses regarding the gastrointestinal system, 64 were affected in the ear, nose, and throat, and 42 had dental problems.



Following behind close were dermatological problems, with 38 diagnoses, central nervous system with 36 prisoners, and the musculoskelet al system at 21 cases. Finally the haematological and uro-genital had 16 and 7

diagnoses, respectively. Many prisoners were affected by more than one diagnosis in multiple, differing systems (See Appendix F).



#### **APPENDICES**

### **APPENDIX A**

Sex Distribution of Inmates in Embu Prison		
Sex	Amount of Inmates	Percentage (%)
Female	34	11
Male	278	89
TOTAL	312	100

Sex Distribution of Staff in Embu Prison		
Sex	Amount of Staff	Percentage (%)
Female	25	41
Male	36	59
TOTAL	61	100

### **APPENDIX B**

Age Distribution in Embu Prison		
Age Bracket	Amount of Inmates	Percentage (%)
17 and below	7	2
18-25	52	18
26-30	86	29
31-35	57	19

36-40	43	15
41-45	20	7
45+	31	10
Average Age, years	32.8	
Median Age	31	
Maximum Age	70	
Minimum Age	9 months	

## **APPENDIX C**

<b>Prison Condition</b>	Frequency	Percentage (%)
Good	8	4
Acceptable	61	28
Tolerable	66	30
Terrible	82	38
TOTAL	217	100

# **APPENDIX D**

Amount of Inmates in Prison Cells of Embu Prison			
No. of Inmates in Cells	Frequency	Percentage	
1-10 inmates	19	8	
11-20 inmates	3	1.25	
21-30 inmates	4	1.67	
31-40 inmates	5	2	
41-50 inmates	1	0	
51-75 inmates	0	0	
76-100 inmates	3	1	
101-125 inmates	14	6	
126-150 inmates	184	76.67	
151+ inmates	7	2.92	
TOTAL responses	240	100	
Average amount of female			
inmates/cell	37		
Average amount of male			
inmates/cell	134		
Average amount of inmates/cell	118		
Median amount of inmates/cell	130		
Maximum amount of inmates/cell	240		
Minimum amount of inmates/cell	3		

## **APPENDIX E**

Common Diagnoses of Inmates in Embu Prison

Diagnoses	Amount of Cases
Sexually Transmitted	
Infection	3
Tinea Corpis	6
Hyperacidity	7
Urinary Tract Infection	8
Malaria	9
Conjunctivitis	9
Gastroenteritis	10
Psychological	12
Amoebiasis	12
Helminthiasis	12
Ulcers	14
Pneumonia	14
Dyspepsia	17
Headaches	18
Dermatitis	26
Tuberculosis	33
Dental	42
Myalgia	49
Respiratory Tract Infection	51

# **APPENDIX F**

System Involved	Frequency
Uro-Genital	7
Haematological	16
Musculoskeletal	21
Central Nervous System	36
Dermatological	38
Dental	42
Ear, Nose and Throat	64
Gastrointestinal	84
Respiratory	117